Disclaimer: This documentation is not intended as a substitute for and is not to be used for determining suitability or reliability of these products for specific user applications

Ø 22 mm fixing hole - push button head with red lamp



ZB2BW34C

Main

Range of product	Easy Harmony XB2
Product or component type	Head for illuminated push-button
Bezel material	Chromium plated metal
Component name	ZB2
Shape of signaling unit head	Round
Electrical circuit type	Control circuit
Type of operator	Spring return
Operator profile	Red flush, unmarked
Device presentation	Basic element
Head type	Flush
Device short name	XB2
Sale per indivisible quantity	1

Complementary

Mechanical durability	3000000 cycles
Mounting diameter	22.5 mm
Height	29 mm
width	29 mm
Depth	34 mm
Net weight	0.030 kg
Type of operator	spring return
Cap/operator or lens colour	Red
Marking	Unmarked
Product certifications	CCC CE
customizable	No
Product compatibility	ZB2C

Environment

Ambient air temperature for operation	-2570 °C
Ambient air temperature for storage	-4070 °C
Vibration resistance	5 an (f= 2500 Hz) conforming to IEC 60068-2-6

Shock resistance	30 gn (duration = 18 ms) for half sine wave acceleration conforming to IEC 60068-2-27 50 gn (duration = 11 ms) for half sine wave acceleration conforming to IEC 60068-2-27	
Overvoltage category	Class I conforming to IEC 60536	
IP degree of protection	IP65	
IK degree of protection	IK06	
Protective treatment	тслн	
Standards	GB/T 14048.5 EN/IEC 60947-5-1 GB/T 14048.1 EN/IEC 60947-1 EN/IEC 60947-5-4	

Packing Units

Unit Type of Package 1	PCE
Number of Units in Package 1	1
Package 1 Height	2.9 cm
Package 1 Width	2.9 cm
Package 1 Length	3.4 cm
Package 1 Weight	28 g
Unit Type of Package 2	S02
Number of Units in Package 2	150
Package 2 Height	15 cm
Package 2 Width	30 cm
Package 2 Length	40 cm
Package 2 Weight	5 kg
Unit Type of Package 3	P06
Number of Units in Package 3	3000
Package 3 Height	90 cm
Package 3 Width	60 cm
Package 3 Length	80 cm
Package 3 Weight	92.55 kg

Environmental Data

Schneider Electric aims to achieve Net Zero status by 2050 through supply chain partnerships, lower impact materials, and circularity via our ongoing "Use Better, Use Longer, Use Again" campaign to extend product lifetimes and recyclability.

How this information helps you >

⊘ Environmental footprint	
Carbon footprint (kg.eq.CO2 per CR, Total Life cycle)	1
Environmental Disclosure	Product Environmental Profile

Use Better

Packaging without single use plastic	No
EU RoHS Directive	Pro-active compliance (Product out of EU RoHS legal scope)
SCIP Number	9e63340a-2371-4381-8f9a-5fba0ff349a4
REACh Regulation	REACh Declaration
China RoHS Regulation	China RoHS declaration

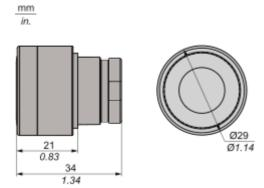
Use Again

○ Repack and remanufacture	
Circularity Profile	No need of specific recycling operations
Take-back	No

ZB2BW34C

Dimensions Drawings

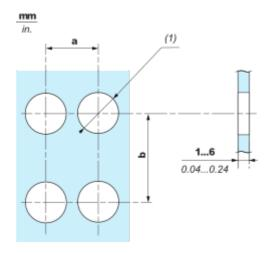
Dimensions



Mounting and Clearance

Mounting and Clearance

Panel cut-out

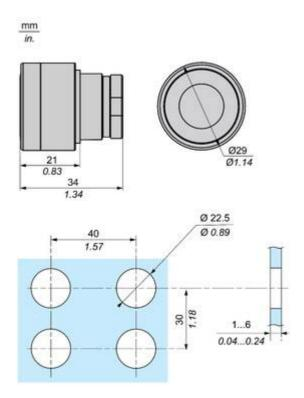


	Connection terminals	Connection by Screw clamp terminals			
	a in mm	a in in.	b in mm	b in in.	
•B2BA•C / •B2BL•C / •B2BP•C / •B2BS4•C / •B2BD•C / •B2BJ•C / •B2BG•C / •B2BW•C	40	1.57	30	1.18	
*B2BC*C / *B2BS5*C / *B2BS8*C / *B2BT*C	40	1.57	40	1.57	
*B2BR*C / *B2BS6*C	60	2.36	60	2.36	

(1) Ø 22.5 mm / 0.89 in. recommended (Ø 22.3 mm $_0^{+0.4}$ / 0.88 in. $_0^{+0.016}$)

Technical Illustration

Dimensions



Offer Marketing Illustration


Product benefits / Features




Image of product / Alternate images


Alternative














Image of product in real life situation

